# Xitanium LED drivers – spot- and downlight SELV Xitanium 50W SH 0.3-1A 62V TD/TE/I 230V

April 29, 2013



#### Enabling future-proof LED technology

Xitanium LED drivers are designed to operate LED solutions for general lighting applications. Reliability is enhanced by features that protect the connected LED module, e.g. hot wiring, reduced ripple current and thermal derating. Most drivers feature central DC operation. In the coming years LEDs will continue to increase in efficiency, creating challenges for OEMs. With Xitanium LED drivers, flexibility in luminaire design is assured thanks to an adjustable output current. Application-oriented operating windows offer stable lumen output and light quality levels that specifiers and architects demand. The adjustable output current also enables operation of various LED PCB solutions from different manufacturers.

#### **Benefits**

- High reliability underpinned by 5 year warranty
- Future-proof flexibility application-oriented operating windows enable LED generation and complexity management
- Compatibility can also be used for other manufacturers' modules or OEMs' own PCB designs

#### **Product features**

- Operating windows output current can be adjusted via the Philips MultiOne configurator ('TD' drivers) or with a resistor outside the driver
- Hot wiring, reduced ripple current and thermal derating for increased reliability
- Multiple versions DALI dimmable & programmable, trailing-edge dimmable, fixed-current/fixed-output trailing-edge dimmable, fixed-output, and fixed-current/fixed-output
- Power ratings: 12-110 W
- Choice of housing designs linear housing for tracks in '3 in 1' in design, conventional HID housings for down- and spotlighting, and SH housing for independent use with strain relief and loop through

#### **Applications**

Retail

#### **Electrical input data**

Specification item	Value	Unit	Condition
Nominal input voltage	220240	V <sub>ac</sub>	
Nominal input frequency	5060	Hz	
Nominal input current	0.26	А	Input voltage 230 V <sub>ac</sub> , full load
Nominal input power	60	W	Input voltage 230 V <sub>ac</sub> , full load
Power factor	≥ 0.9		Input voltage 230 V <sub>ac</sub> , full load
Total harmonic distortion	≤ 20	%	Input voltage 230 V <sub>ac</sub> , full load
Efficiency	88	%	Input voltage 230 $V_{ac}$ , full load, maximum output voltage
Nominal input voltage DC	186250	V <sub>dc</sub>	
Nominal input current DC	0.2	А	Input voltage 230 V <sub>dc</sub> , full load
Input voltage AC	202254	V <sub>ac</sub>	Performance range
Input frequency AC	47.563	Hz	Maximum permissible range
Input voltage DC	168275	V <sub>dc</sub>	Maximum permissible range





# Electrical output data

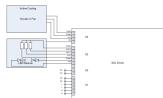
Specification item	Value	Unit	Condition
Regulation method	Constant Current		
Output voltage	3162	V <sub>dc</sub>	
Output voltage max	75	V <sub>pk</sub>	Peak voltage at open load
Output current	0.31	А	Full output current setting
Output current tolerance	± 5	%	
Output current ripple	≤ 20	%	Ripple = peak / average
Output power	1550	W	Full output
Galvanic isolation	SELV		Lamp to mains

## Electrical data controls input

Value	Unit	Condition
Touch and DALI dimming		
10100	%	
Basic		Control input to mains
	Touch and DALI dimming 10100	Touch and DALI dimming 10100 %

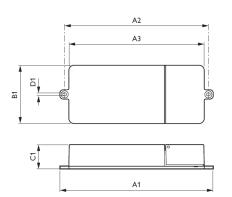
## Wiring

Specification item	Value	Unit	Condition
Input wire cross-section	0.752.5	mm <sup>2</sup>	WAGO804, solid wire
	1220	AWG	WAGO804, solid wire
Input wire strip length	1011	mm	
Output wire cross-section	0.080.33	mm <sup>2</sup>	JST, solid wire
	2228	AWG	JST, solid wire
Output wire strip length	0	mm	
Maximum cable length	600	mm	Total length of wiring including LED module, one way



# **Dimensions and weight**

Specification item	Value	Unit	Condition
Length (A1)	219	mm	
Width (B1)	83	mm	
Height (C1)	35	mm	
Fixing hole diameter (D1)	4.1	mm	
Fixing hole distance (A2)	206	mm	
Weight	340	gram	



# **Operational temperatures and humidity**

Specification item	Value	Unit	Condition
Ambient temperature	-20+50	°C	
Tcase-max	75	°C	Maximum temperature measured at T <sub>c</sub> -point
			(lifetime reduced by 50%)
Tcase-life	65	°C	Measured at Tc-point
Maximum housing temperature	110	°C	In case of a failure
Relative humidity	1090	%	Non-condensing

# Storage temperature and humidity

Specification item	Value	Unit	Condition
Ambient temperature	-25+85	°C	
Relative humidity	595	%	Non-condensing

## Lifetime

Specification item	Value	Unit	Condition
Driver lifetime	50,000	hours	Measured temperature at $T_c$ -point is $T_{case}$ -life.
			Maximum failures = 10%

#### Features

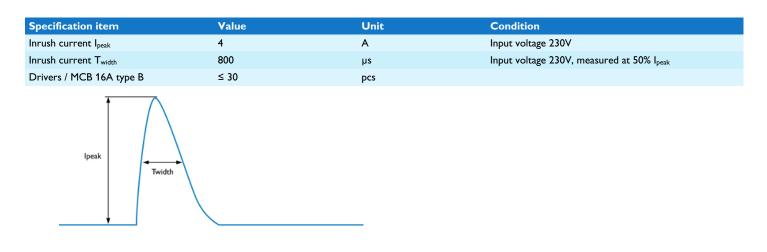
Value	Unit	Condition
Yes		Automatic recovering
Yes		Automatic recovering
Yes		Automatic recovering
Yes		
1		Refer to Design-In Guide for details
Rset1 and Rset2	See Design-in guide.	
	Default output current: 0.7 /	A
Yes		
No		
No		
	Yes Yes Yes I Rset1 and Rset2 Yes No	Yes Yes Yes Yes I Rset1 and Rset2 Yes Yes No

# Certificates and standards

Specification item	Value	Unit	Condition
Approval marks	ENEC / CE		
Ingress Protection classification	20		

#### **Additional information**

#### Inrush current



## Earth leakage current

Specification item	Value	Unit	Condition
Earth leakage current	0.7	mApk	LED module contribution not included

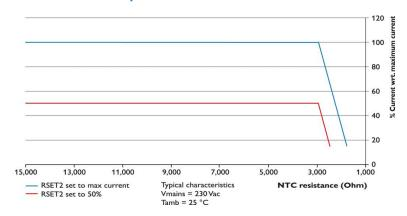
#### Mains input surge capability

Specification item	Value	Unit	Condition
Surge capability (L-N)	1	kV	
Surge capability (L/N-Ground)	2	kV	

#### **NTC** thermistor

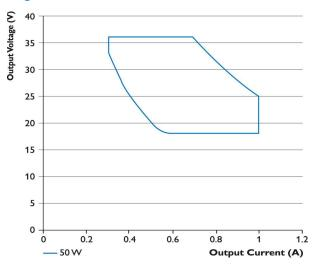
Specification item	Value	Unit	Condition
Advised NTC type	Vishay 15kOhm±2%NTC	238161554153	
	Murata NCP15XW153E03RC	NCP15XW153E03RC	With $390\Omega$ in series
NTC resistance threshold	2966	Ω	Start limiting output current
Corresponding temperature	70	°C	With advised type 238161554153

#### NTC resistance versus output current

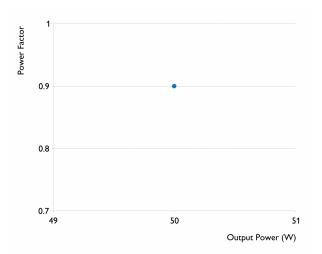


## Graphs

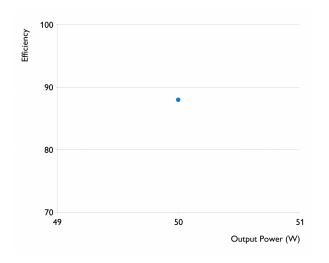
# Operating window



#### Power factor versus output power



## Efficiency versus output power



Logistical data		
Specification item	Value	
Product name	Xitanium 50W SH 0.3-1A 62V TD/TE/I 230V	
Order code	871829111948700	
Logistic code 12NC	9290 006 17203	
EAN3	8718291119487	
Pieces per box	6	



©2013 Koninklijke Philips Electronics N.V.

All rights reserved. Reproduction in whole or in part is prohibited without the prior written consent of the copyright owner. The information presented in this document does not form part of any quotation or contract, is believed to be accurate and reliable and may be changed without notice. No liability will be accepted by the publisher for any consequence of its use. Publication thereof does not convey nor imply any license under patent- or other industrial or intellectual property rights. Data subject to change.

Date of release: April 29, 2013

www.philips.com/xitanium